ESR KENDALLSQUARE REIT (365550 KS) SEIZING NEW OPPORTUNITIES

June 2022



Legal Disclaimer

This presentation has been prepared by ESR Kendall Square REIT Co., Ltd. (the "Company") solely for informational purposes in its presentation to prospective investors held in connection with the proposed offering (the "Offering") of common shares of the Company (the "Securities"). The information herein is a summary only and this presentation does not purport to be a complete or comprehensive description of the terms of or the risks inherent in investing in any securities of the Company or any actual or proposed transaction, and this presentation should not be construed to be, directly or indirectly, in whole or in part, an offer to buy or sell and/or a recommendation and/or a solicitation of an offer to buy or sell any securities or otherwise. Any decision to purchase or subscribe for the Securities in the Offering shall be made solely on the basis of the information contained in the offering circular to be issued by the Company relating to the Offering.

The information contained in this presentation has not been independently verified. No representation or warranty express or implied is made as to, and no reliance should be placed on, the fairness, accuracy, completeness or correctness of this presentation or any of the information or opinions contained herein or otherwise made available, including the industry information and statistical data included in this presentation or to correct any inaccuracies which may become apparent in this presentation. Neither the Company nor any of its shareholders, affiliates, officers, directors, employees, agents or advisors shall have any liability whatsoever (in negligence or otherwise) for any direct, incidental, special or consequential loss or damage arising from any use of, or reliance on, any information or opinions presentation, including, without limitation, damages for loss of profits. None of the Company and/or Citigroup Global Markets Korea Securities Limited, Morgan Stanley & Co. International Plc, Seoul Branch and Korea Investment & Securities Co., Ltd. undertakes any obligation to update the information contained in this Presentation.

This document is not intended for distribution to, or use by any person or entity in any jurisdiction where such distribution or use would be contrary to applicable laws or regulations. By reviewing this document each recipient is deemed to represent that it is a person into whose possession this document may be lawfully delivered in accordance with the laws and regulations of the jurisdiction in which it is located. Other persons should not rely or act upon this presentation or any of its contents.

This presentation does not constitute or form part of an offer for sale or solicitation to purchase or subscribe for the Securities in the United States or any jurisdiction in which such offer or solicitation or sale would be unlawful. The Securities have not been and will not be registered under the U.S. Securities Act of 1933, as amended (the "Securities Act"), and will be offered or sold in the United States only to "qualified institutional buyers" in reliance on Rule 144A under the Securities Act and outside the United States in reliance on Regulation S under the Securities Act. The Offering will be made by means of an offering circular and a Korean prospectus that may be obtained from the Company, which will contain detailed information about the Company and its management and financial statements. The Company does not intend to register the Securities in the United States, and no public offering of the Securities will be made in the United States or in any jurisdiction other than Korea.

This presentation contains certain statements that constitute forward-looking statements within the meaning of Section 27A of the Securities Act and Section 21E of the Securities Exchange Act of 1934, as amended. These statements typically contain words such as "believes", "will", "expects", "anticipates", "projects", "estimates", "fintends", "plans", "foresees", or other words or phrases of similar import or that involve assumptions, risks and uncertainties. Similarly, statements that describe the Company's objectives, plans or goals, including, but not limited to, statements about the strategies for growth, asset acquisitions and expenditures, are also forward-looking statements. All such forward-looking statements are subject to certain risks and uncertainties that could cause actual results to differ materially from those contemplated by the relevant forward-looking statement. There can be no assurance that the results and events contemplated by the forward-looking statements or prospects in this presentation should be taken as forecasts or promises nor should they be taken as implying any indication, assurance or guarantee that the assumptions on which such future projections, expectations, estimates or prospects have been prepared are correct or exhaustive or, in the case of assumptions, fully stated in the presentation. The Company also cautions that forward-looking statements are subject to numerous assumptions, risks and uncertainties, which change over time and which may be beyond the Company's control. The Company assumes no duty to and does not undertake to update any forward-looking statements.

This presentation contains certain statistical data, market research and industry forecasts (the "Statistical Information") that were obtained from various external data sources, and the Company has not verified such data with independent sources. Numerous assumptions were used in preparing the Statistical Information, which assumptions may or may not appear herein. The Statistical Information contained in this Presentation were prepared based on information as of a specific date and may no longer be current or reflect current trends. Accordingly, the Company makes no representations as to the accuracy or completeness of the Statistical Information and such information involves risks and uncertainties and is subject to change based on various factors. The Statistical Information should not be relied upon in making, or refraining from making, any investment decision.

This presentation is strictly confidential, is being given solely for your information and for your use. Neither this presentation nor any of its contents may be copied, reproduced, redistributed or passed on, directly or indirectly, in whole or in part, by any medium to any other person in any manner. No part of these materials may be retained following this presentation.

By viewing all or part of this Presentation, you represent and warrant that you are either (1) a qualified institutional buyer or (2) a non-U.S. person located outside the United States and to the extent you purchase any securities in the proposed offering, you will be doing so pursuant to Regulation S under the Securities Act and pursuant to the Securities and Exchange Act of 1934 (as amended), including its relevant regulations.

By attending this presentation, you are agreeing to be bound by the foregoing limitations and restrictions. Any failure to comply with these restrictions may constitute a violation of applicable securities laws.

CONTENTS

ESR KendallSquare REIT Overview	4
ESR KendallSquare REIT Market Position	5
Who We Are - Logistics REIT Leader in Korea	6
ESR KendallSquare REIT at a Glance	8
Financial Highlights	10
Assets in detail	11
Modern Facilities and ESG Design	13
Sponsor-backed and Market-dominant Pipeline	14
High-quality Tenant and Stable Lease Agreements	15
Stock performance comparison	16



SEIZING KOREA'S BEST OPPORTUNIES ESR KendallSquare REIT Overview

ESR Kendall Square REIT, as a pure play logistics REIT, was listed on the Korea Exchange in December 2020, since has positioned itself as the nation's largest REIT WE lead the industry on the back of our extensive experience and expertise in logistics centre development and operation. This not only enables us to remain competitive in acquiring assets, but also identify new growth drivers to maximize returns for our investors



The ESR Group

- APAC's largest real asset manager (AUM U\$ 140Bn)
- 3rd largest listed global real estate investment manager
- ESR KendallSquare(Sponsor) Asia's 1st ESG Industrial sector developer *GRESB

IPO Overview

- Listing date Dec 23, 2020
- Units offered 71,459,000
- Issue price KRW 5,000
- Offering size KRW 357 bn

Company History

- 2020 Feb Incorporated
- 2020 Dec Acquired 10 Logistics Assets(4 REFs & 6 LP)
- 2020 Dec Listed on the Korea Exchange
- 2021 Jun Acquired 2 Logistics Assets(1 REF & 1 LP)
- 2021 Dec Acquired 6 Logistics Assets*
- 2021 Dec Follow-on Offering

Follow-on Offering Overview

- Offering date Dec 21, 2021
 Units offered 69,830,000
- Issue price KRW 6,330 [a.US\$ 5.2]
- Offering size KRW 442 bn [a.US\$ 368mn]

Operating Portfolio

- Portfolio size 18 properties* / AUM KRW 2,388 bn*
- ESG oriented assets WELL Health Safety Rating certified(15) LEED certified(3)

Credit Rating

• KIS(Moody's): A-(Feb 2022)

Inclusion in Major Indices

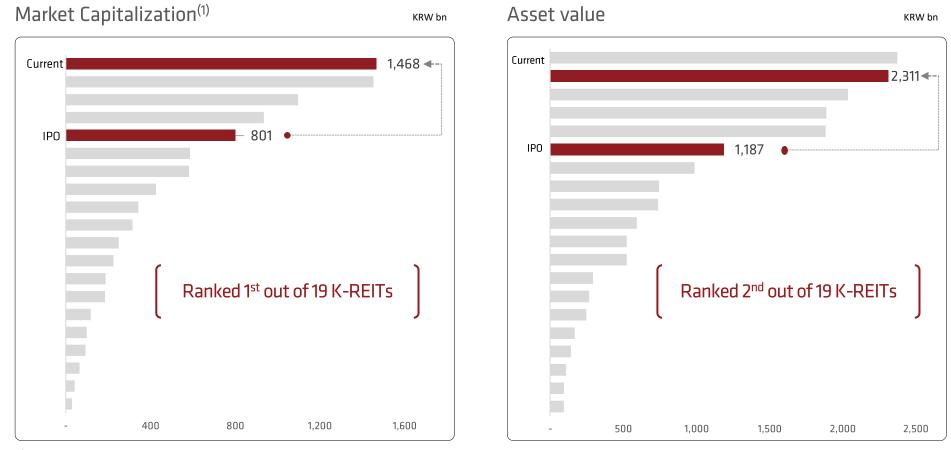
- FTSE EPRA Nareit Developed(Mar 2022)
- FTSE EPRA Nareit Global(Mar 2022)

*including Icheon BaeksaLogistics Park (Icheon LP 6) planned for inclusion



SEIZING KOREA'S BEST OPPORTUNIES ESR KendallSquare REIT Market Position

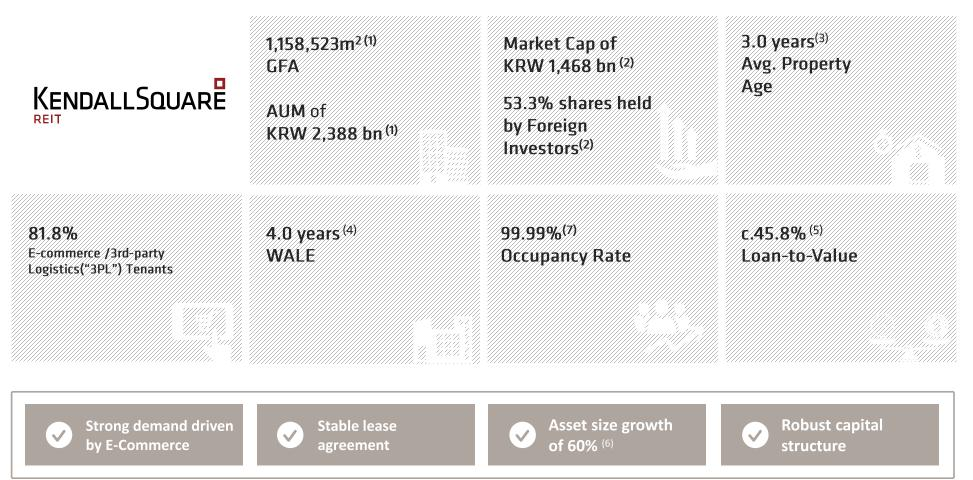
- + Successful take-off since IPO(2020 Dec) being a leader in Korea REIT sector
- + Unrivaled growth among peer REITs in Korea



NOTE 1) As of '22/5/30, closing price of 6,890 2) Based on recent consolidated financial statement of total asset value



SEIZING KOREA'S BEST OPPORTUNIES Who We Are – Logistics REIT Leader in Korea



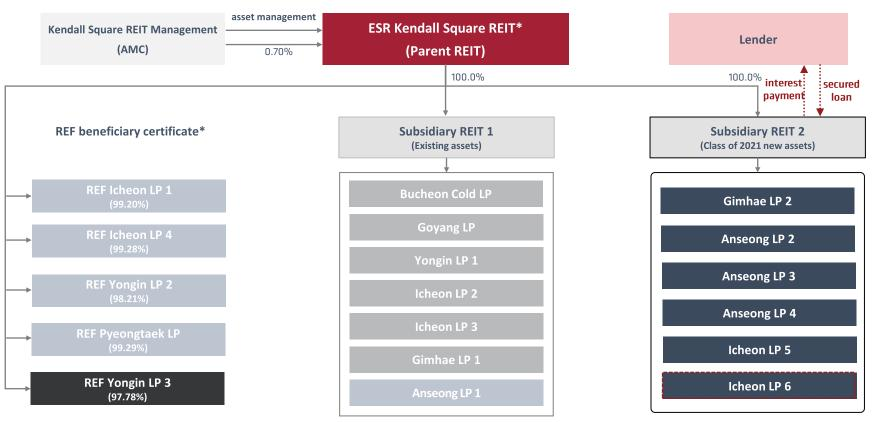
Note:

(1) Including Icheon Baeksa Logistics Park (Icheon LP 6) planned for inclusion; based on appraisal value according to the appraisal report prepared by Pacific Appraisal Co., Ltd (2) Based on market capitalization as of 30 May 2022

(3) Average aged after completion as of Mar 2022
 (4) Calculated as WALE by contracted GFA as of Mar 2022
 (5) Non-current Liability / Total asset as of Feb/2022
 (6) Based on consolidated financial statement (2H21 vs. 1H22)
 (7) GFA weighted as of May 2022



SEIZING KOREA'S BEST OPPORTUNIES Who We Are - Investment Structure (cont'd)



Note: *As of Feb 2022



SEIZING KOREA'S BEST OPPORTUNIES ESR KendallSquare REIT at a Glance

- + Largest logistic asset pure play portfolio in South Korea (all Grade A, Prime assets)
- + Portfolio of 17 state-of-the-art logistic assets across key gateway markets of Korea
- + All assets are close to major transportation hubs and within key economic zones

Asset	Debt	Equity
Investment Property Size ⁽¹⁾ KRW 2.3trn [a.US\$ 1.9bn]	Total Interest-bearing Debt* KRW 1.2trn [a.US\$ 1bn]	Market Cap* KRW 1.46trn [a.US\$ 1.2bn]
Blended Cap Rate ⁽²⁾	LTV* 45.8%	DPS projection FY2021 Result KRW 268 FY2022 Forecast KRW 272 FY2023 Forecast KRW 276
Occupancy Rate* 99.9%	Credit Rating KIS(Moody's Korea) A-	Market suggested NAV per share ⁽³⁾ 8,100 (+56% higher vs IPO px)

NOTE 1) Incheon 6 included 2)Based on '21 Follow-on equity offering Registration form (GFA weighted) 3)Based on HI Investment 6 Securities Analyst Report('22/6/1) *As of May 2022

8



SEIZING KOREA'S BEST OPPORTUNIES ESR KendallSquare REIT at a Glance(cont'd)

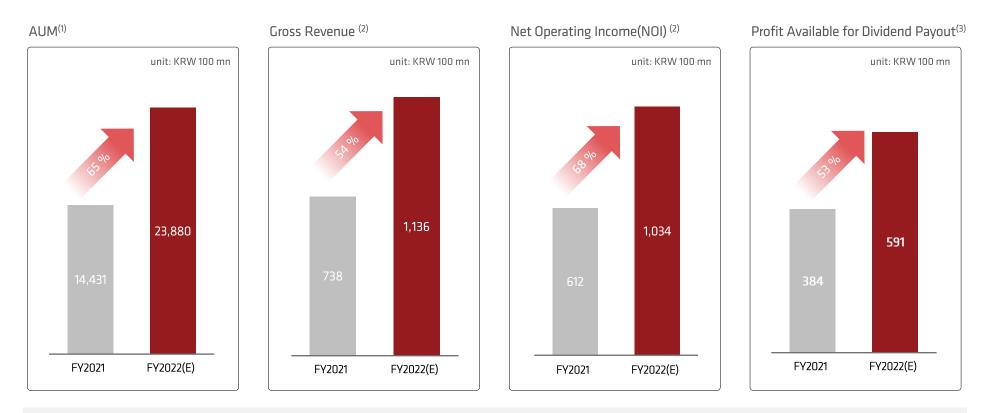
- + Robust capital structure & providing stable cash flow
- + Portfolio is comprised of high-quality assets in prime locations \rightarrow High potential & actual accretion in asset value
- + 100% retention of existing tenants, while we expect 15~20% rent escalation for FY2023 rent renewals





SEIZING KOREA'S BEST OPPORTUNIES Financial Highlights

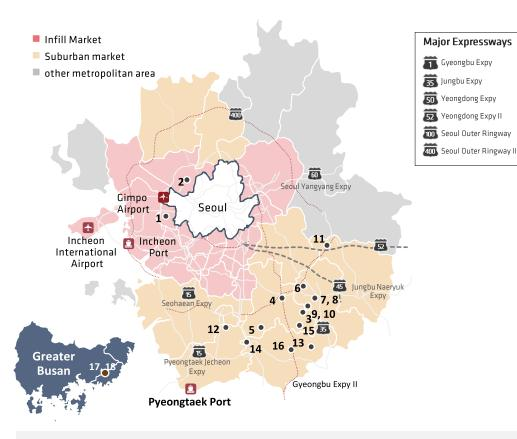
- + Solid Increase in Financial figures expected, aligned with portfolio growth (Subsidiary REIT No.2 (6 assets) inclusion in '21 Dec)
- + Average built-in rental escalations of 1~4% every 2 years, average 1.5% per annum



• Gross revenue and NOI are expected to increase substantially and profit available for dividend by more than 50% through asset acquisition with paid-in capital increase



Strategic Focus on High-quality of Assets in Prime Locations



- A total of 18 logistics assets included in ESR Kendall Square REIT with GFA of 1,158,445m² (additional assets to be included; currently 2 in infill market, 14 in suburban market and 2 in Greater Busan)
- Acquisition of Icheon LP 6 to be finalized in end-2022 after asset stabilization upon its construction completion in June 2022
- Our portfolio is comprised of high-quality assets in prime locations with easy access to key highways in the Greater Seoul Area and the Busan Metropolitan Area with the potential of higher asset values in the long term.
- Every asset in our portfolio is in a logistics hub with easy access to highways and close to areas serving heavy volume
 of logistic goods

Region	#	Assets	GFA (m²)	Completed	Purchase Price (KRW bn)	Cap Rate (%)
Infill Market	1	Bucheon LP	58,264	2019.07	197	4.73
	2	Goyang LP	199,678	2019.01	478	4.87
	3	Yongin LP 1	70,028	2017.11	129	4.83
	4	Yongin LP 2	43,176	2017.01	76.4	4.98
	5	Yongin LP 3	43,045	2020.06	91.9	4.59
	6	Icheon LP 1	47,653	2017.02	65.4	4.93
	7	Icheon LP 2	33,365	2018.04	49	5.37
	8	Icheon LP 3	18,421	2018.12	28.5	4.71
C. h. h.	9	Icheon LP 4	49,616	2018.06	80.9	5.13
Suburban Market	10	Icheon LP 5	84,545	2020.02	198	4.17
	11	Icheon LP 6*	62,195	2022.09 (est)	10	4.56
	12	Pyeongtaek LP	43,212	2013.07	83.8	4.39
	13	Anseong LP 1	95,265	2020.02	160	5.12
	14	Anseong LP 2	154,191	2020.06	324	4.18
	15	Anseong LP 3	63,471	2021.04	127	4.52
	16	Anseong LP 4	26,974	2021.09	59	4.27
Greater	17	Gimhae LP 1	25,733	2000.12	46	5.09
Busan	18	Gimhae LP 2	39,941	2019.12	71	4.68
	합계		1,158,523		2,275	4.70

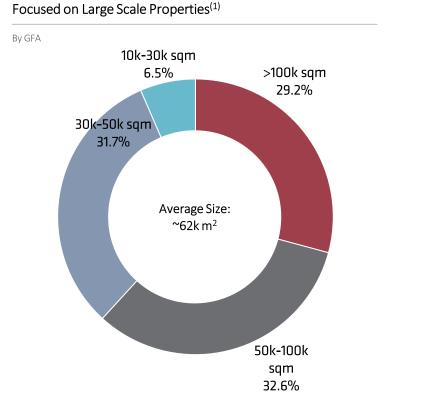
Note:

(*) Down payment of 10 billion KRW, of the purchase amount of Icheon LP 6 to be paid through this rights offering and the balance foracquisition to be paid through additional financing in 2022

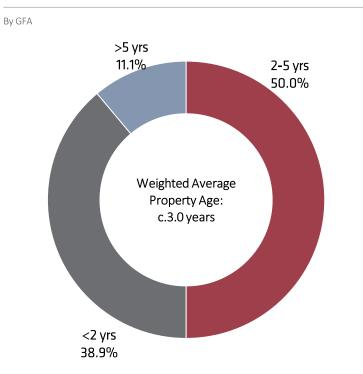


Seizing Korea's Best OPPORTUNIES Strategic Focus on High-quality of Assets(cont'd)

+ High Quality Portfolio of large-scale new properties with Top modern specifications



Comprising New Properties⁽¹⁾



NOTE 1) As of '22/2/28, Incheon 6 included



SEIZING KOREA'S BEST OPPORTUNIES Modern Facilities and ESG Design

+ Mostly consists of recently completed assets with cutting-edge facilities along with various accolades and certifications recognized for our ESG efforts and tenants' need

Case Study: Bucheon Cold LP -Significant Tenant Investment in Automation





Case study of ESG facilities at Goyang LP



- Water-saving facilities: water supply and shower facilities, toilets, etc.
- High efficiency LED lights
- Energy-saving ventilation system for waste heat recovery
- 4 High thermal efficiency design: Low-E coating windows
- **S** Resource and material: Storage and collection of recyclable items
- 6 No emissions of freon gases (CFCs)
- Site design ensuring efficient water use
- 8 Alternative eco-friendly means of transportation: bicycle racks, carpool, etc.
- Emissions reduction and fuel-efficient parking space/carpool area



Rating







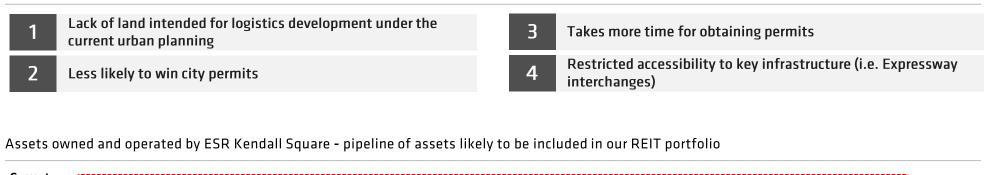
Green Building Certification Grade 2



Seizing Korea's Best OPPORTUNIES Sponsor-backed and Market-dominant Pipeline of High-quality Assets

+ With restrictions imposed on the development of prime locations, ESR Kendall Square has already secured distinctive competitiveness and robust future growth engine based on this market-dominant pipeline of high-quality assets.

Restricted supply of additional logistics parks in the Greater Seoul Area

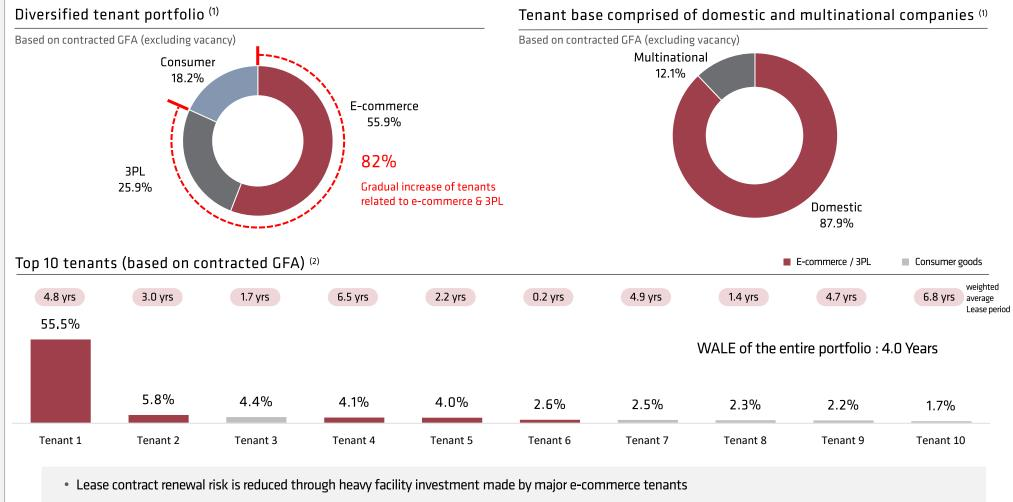




14



SEIZING KOREA'S BEST OPPORTUNIES High-quality Tenant Base and Stable Lease Agreements



Notes: (1) Including additional assets planned for acquisition (2) Calculated as WALE by contracted GFA as of Mar 2022



SEIZING KOREA'S BEST OPPORTUNIES Global REIT Stocks Price comparison

- + Increasing Penetration of E-Commerce and Limited Modern Warehouse Supply Provides Powerful Growth Drivers
- + Superior Risk-Reward track record over the past 18 months compared to other Asian and Developed Markets

